

US Department of the Interior Bureau of Indian Education

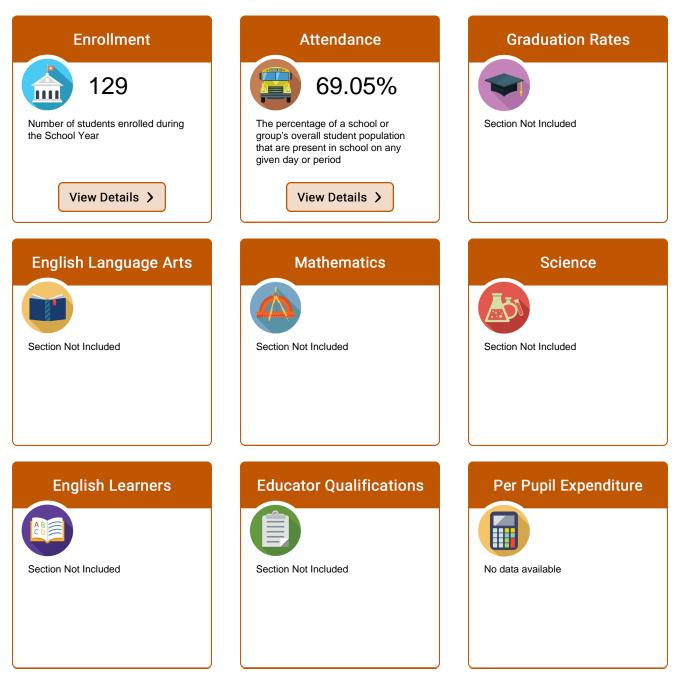
Wa He Lut Indian School 2019-2020 Report Card

About This School Welcome to Wa He Lut Indian School School Improvement Designation Comprehensive Support and Improvement

School Type Tribally Controlled

School Accountability

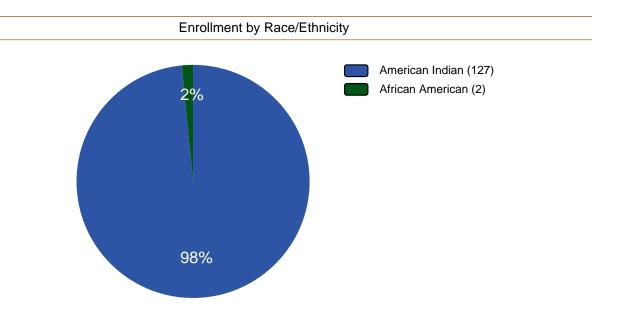
Documentation Link



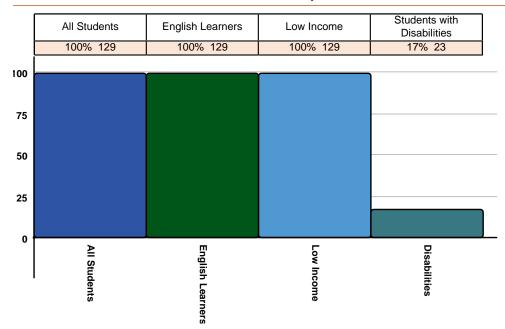


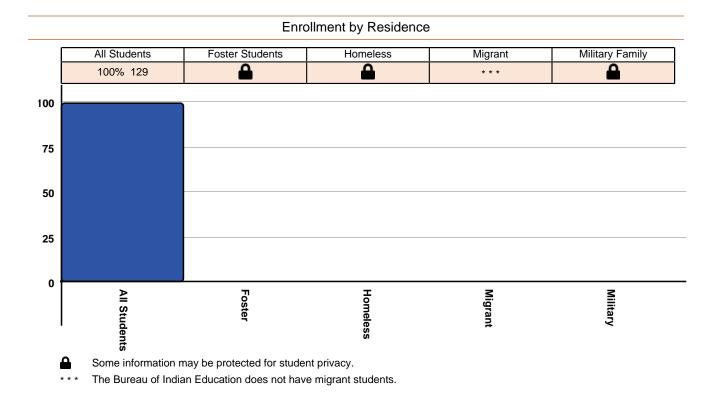
Enrollment

129 Number of students enrolled during the School Year



Enrollment by Other Characteristics





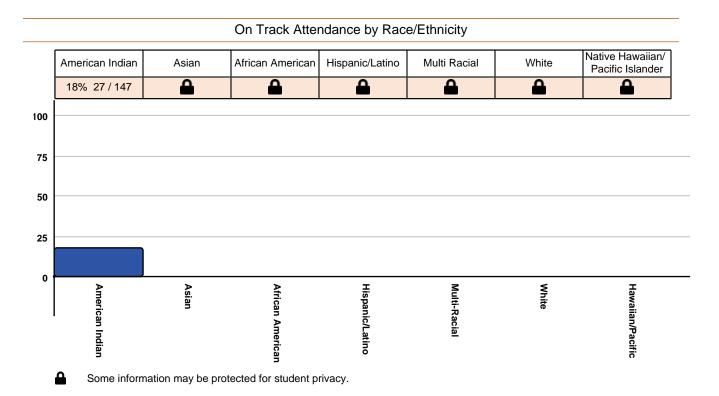
A snapshot of enrollment in the Bureau of Indian Education is collected every year on the first business day in October. The student count is the main base of funding for the Bureau of Indian Education, based on Title 14 of the Bureau of Education Code, and includes varied levels of funding based on educational needs. This count does not include students who enrolled after October 1st. It is also independent of the ISEP count which is the last Friday of October.



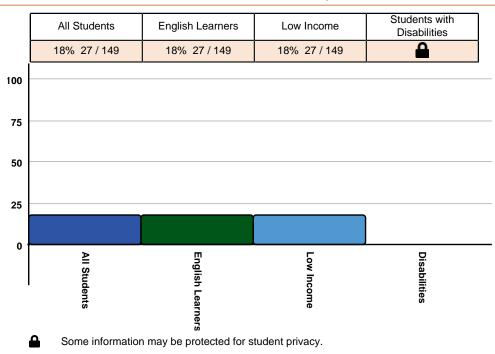
Attendance

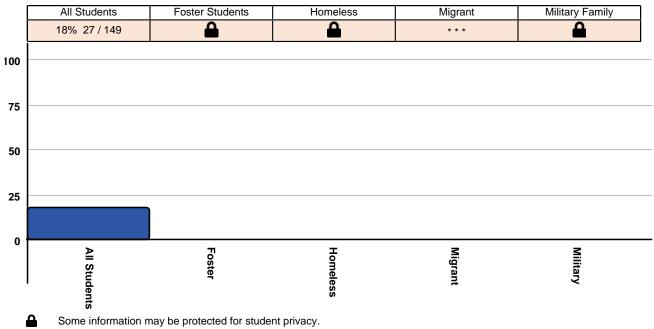
69.05%

The percentage of a school or group's overall student population that are present in school on any given day or period



On Track Attendance by Other Characteristics





On Track Attendance by Residence

The Bureau of Indian Education does not have migrant students.

On-track attendance shares the percentage of students who are not chronically absent.Students must be present and ready to learn to succeed academically. Chronically absent students are those students who are absent for any reason (excused or unexcused), such as illness or out-ofschool suspension, for 10% or more of a school's total school time between October 1 and May 31. School Year is represented by the last year of the school year. For example, the 2020-2021 school year is shown as 2021