#### **About This School**

As stated in Title 25 CFR Part 32.3, BIE's mission is to provide quality education opportunities from early childhood through life in accordance with a tribe's needs for cultural and economic well-being, in keeping with the wide diversity of Indian tribes and Alaska Native villages as distinct cultural and governmental entities. Further, the BIE is to manifest consideration of the whole person by taking into account the spiritual, mental, physical, and cultural aspects of the individual within his or her family and tribal or village context.

#### **Enrollment**



40,603

Number of students enrolled during the School Year

View Details >

#### **Attendance**



89.11%

The percentage of a school or group's overall student population that are present in school on any given day or period

View Details >

### **Graduation Rates**



67.7%

The four-year graduation rate represents who received a regular diploma in four years or less, from the time in which they entered ninth grade

View Details >

### **English Language Arts**



Section Not Included

### **Mathematics**



Section Not Included

#### Science



Section Not Included

### **English Learners**



Section Not Included

### **Educator Qualifications**



Section Not Included

### Per Pupil Expenditure



No data available

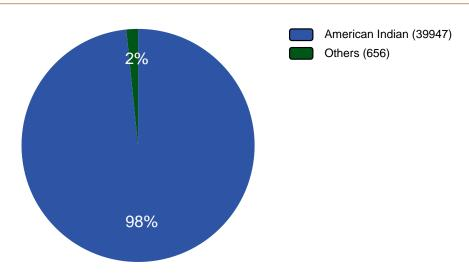
School Year 2019-2020 Page 1 of 7



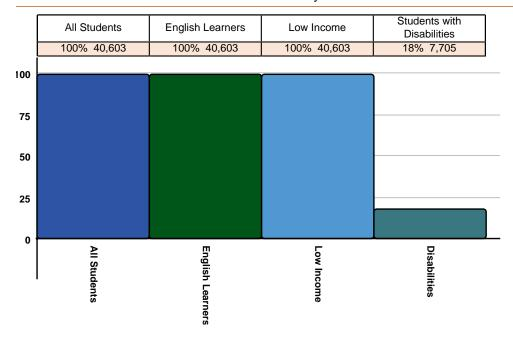
## **Enrollment**

40,603 Number of students enrolled during the School Year

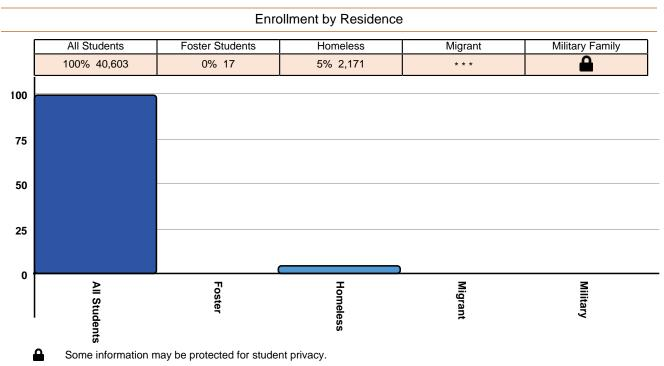
### Enrollment by Race/Ethnicity



### **Enrollment by Other Characteristics**



School Year 2019-2020 Page 2 of 7



\*\*\* The Bureau of Indian Education does not have migrant students.

A snapshot of enrollment in the Bureau of Indian Education is collected every year on the first business day in October. The student count is the main base of funding for the Bureau of Indian Education, based on Title 14 of the Bureau of Education Code, and includes varied levels of funding based on educational needs. This count does not include students who enrolled after October 1st. It is also independent of the ISEP count which is the last Friday of October.

School Year 2019-2020 Page 3 of 7

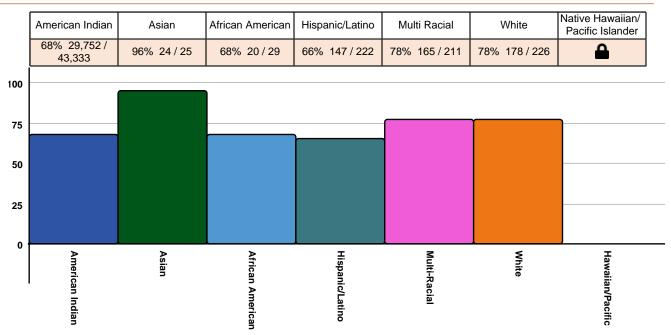


### **Attendance**

89.11%

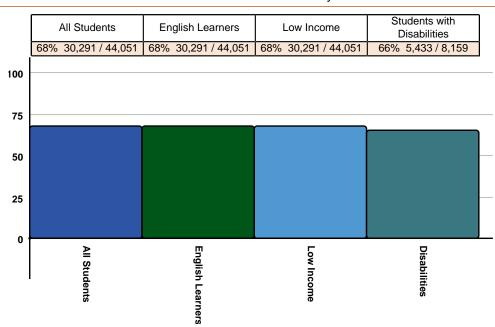
The percentage of a school or group's overall student population that are present in school on any given day or period

### On Track Attendance by Race/Ethnicity



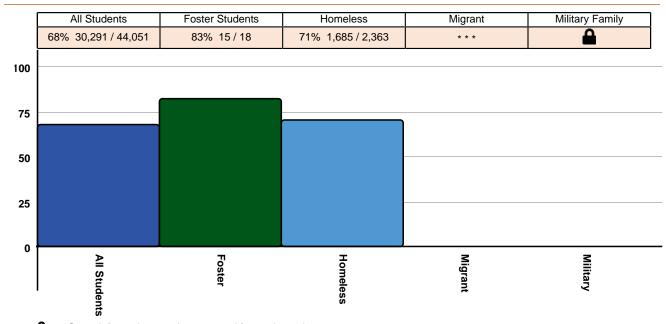
Some information may be protected for student privacy.

### On Track Attendance by Other Characteristics



School Year 2019-2020 Page 4 of 7

### On Track Attendance by Residence



Some information may be protected for student privacy.

\* \* \* The Bureau of Indian Education does not have migrant students.

On-track attendance shares the percentage of students who are not chronically absent. Students must be present and ready to learn to succeed academically. Chronically absent students are those students who are absent for any reason (excused or unexcused), such as illness or out-of-school suspension, for 10% or more of a school's total school time between October 1 and May 31. School Year is represented by the last year of the school year. For example, the 2020-2021 school year is shown as 2021

School Year 2019-2020 Page 5 of 7

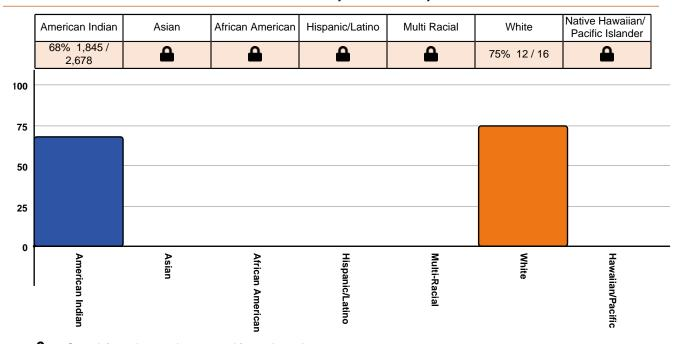


### **Graduation Rates**

67.7%

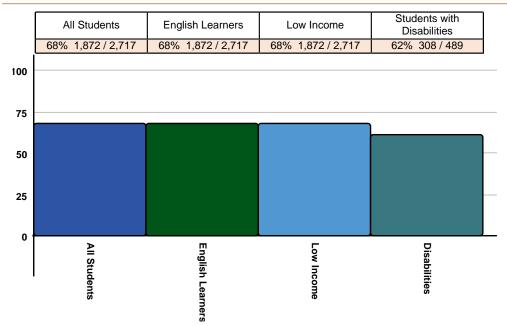
The four-year graduation rate represents who received a regular diploma in four years or less, from the time in which they entered ninth grade

#### Graduation Rate by Race/Ethnicity



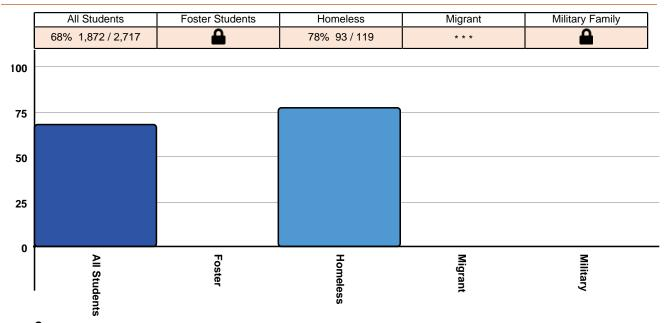
Some information may be protected for student privacy.

### Graduation Rate by Other Characteristics



School Year 2019-2020 Page 6 of 7

#### Graduation Rate by Residence



Some information may be protected for student privacy.

\*\* The Bureau of Indian Education does not have migrant students.

Graduation rates represent the percentage of students who graduated high school with a regular diploma. Graduation rates are calculated as prescribed by the National Center for Education Statistics (NCES), which provides data to the federal reporting system. In accordance with NCES requirements, the Bureau of Indian Education uses the 4k-year adjusted cohort graduation rate which is defined as the number of first-time 9th grades who graduate with a regular high school diploma in 4 years. Graduation rates do not include students who earn alternate diplomas or certificates.

School Year 2019-2020 Page 7 of 7