U.S. Bureau of Indian Education Annual School Report Card: Nay-Ah-Shing School School Year 2015-2016

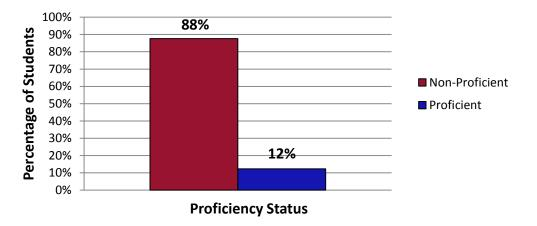
I. Enrollment:

	All Students	Students with Disabilities	English Learners	
Female	36	**	**	
Male	62	22	**	
Total	98	30	**	

II. Achievement Data:

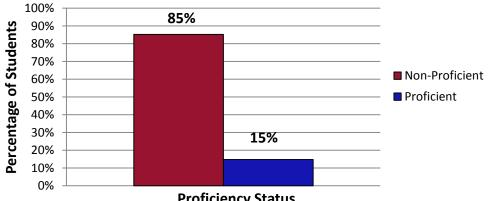
	English /Language Arts Academic Performance							
	Number of							
	Students	Participation	Does Not	Partially				
	Tested	Rate	Meet	Meets	Meets	Exceeds		
All Students	97	99%	69%	19%	11%	1%		
Female	35	97%	66%	17%	14%	3%		
Male	62	100%	71%	19%	10%	0%		
American Indian	97	99%	69%	19%	11%	1%		
Students with Disabilities	30	100%	83%	13%	3%	0%		
English Learners	**	**	**	**	**	**		
Economic Disadvantaged	97	99%	69%	19%	11%	1%		



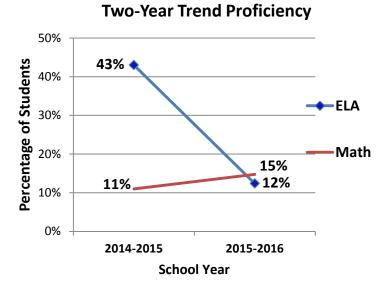


	Mathematics Academic Performance						
	Number of						
	Students	Participation	Does Not	Partially			
	Tested	Rate	Meet	Meets	Meets	Exceeds	
All Students	88	90%	70%	15%	14%	1%	
Female	31	86%	65%	13%	19%	3%	
Male	57	92%	74%	16%	11%	0%	
American Indian	88	90%	70%	15%	14%	1%	
Students with Disabilities	25	83%	92%	4%	4%	0%	
English Learners	**	**	**	**	**	**	
Economic Disadvantaged	88	90%	70%	15%	14%	1%	

Mathematics Spring 2016



Proficiency Status



** ≤ 10 students

Achievement profile represents grades: 3-11

Minnesota State Assessment: Minnesota Comprehensive Assessments (MCA)

 $oldsymbol{igodol}$ Tribally Controlled School