U.S. Bureau of Indian Education Annual School Report Card: Casa Blanca Community School School Year 2015-2016

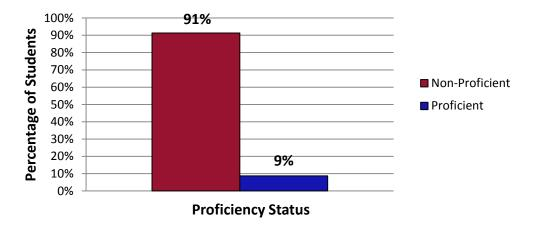
I. Enrollment:

	All Students	Students with Disabilities	English Learners	
Female	48	**	**	
Male	46	13	**	
Total	94	19	**	

II. Achievement Data:

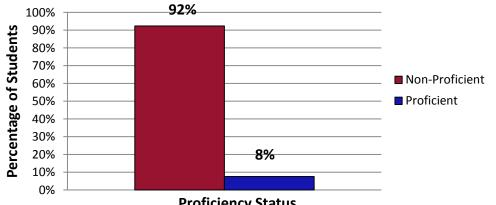
	English /Language Arts Academic Performance							
	Number of							
	Students	Participation	Minimally	Particially		Highly		
	Tested	Rate	Proficient	Proficient	Proficient	Proficient		
All Students	92	98%	82%	10%	9%	0%		
Female	48	100%	0%	0%	0%	0%		
Male	44	96%	0%	0%	0%	0%		
American Indian	92	98%	82%	10%	9%	0%		
Students with Disabilities	19	100%	100%	0%	0%	0%		
English Learners	**	**	**	**	**	**		
Economic Disadvantaged	92	98%	82%	10%	9%	0%		

English/Language Arts Spring 2016

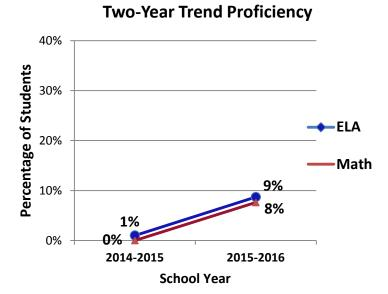


	Mathematics Academic Performance							
	Number of							
	Students	Participation	Minimally	Particially		Highly		
	Tested	Rate	Proficient	Proficient	Proficient	Proficient		
All Students	92	98%	80%	12%	7%	1%		
Female	46	96%	0%	0%	0%	0%		
Male	46	100%	0%	0%	0%	0%		
American Indian	92	98%	80%	12%	7%	0%		
Students with Disabilities	19	100%	89%	5%	0%	5%		
English Learners	**	**	**	**	**	**		
Economic Disadvantaged	92	98%	80%	12%	7%	0%		

Mathematics Spring 2016



Proficiency Status



** ≤ 10 students

Achievement profile represents grades: 3-4

Arizona State Assessment: Arizona's Measurement of Educational Readiness to Inform Teaching (AZMERIT) .

Tribally Controlled School ۲