## U.S. Bureau of Indian Education Annual School Report Card: American Horse Elementary School School Year 2015-2016

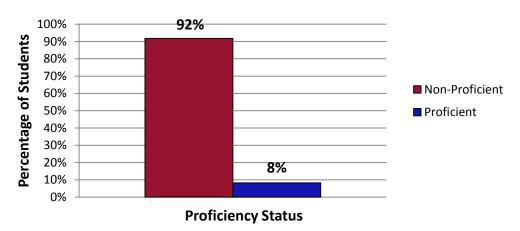
## I. Enrollment:

	All Students	Students with Disabilities	English Learners
Female	75	11	**
Male	84	17	**
Total	159	28	**

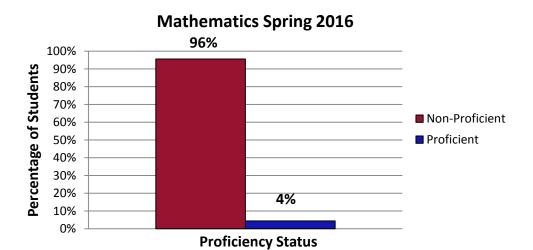
## II. Achievement Data:

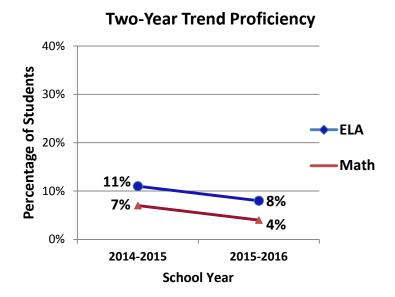
	English /Language Arts Academic Performance							
	Number of							
	Students	Participation	Has Not Met	Nearly Met	Meets			
	Tested	Rate	Standard	Standard	Standard	Exceeds		
All Students	158	99%	72%	20%	8%	1%		
Female	74	99%	70%	20%	9%	0%		
Male	84	100%	74%	19%	6%	1%		
American Indian	158	99%	72%	20%	8%	0%		
Students with Disabilities	28	100%	93%	7%	0%	0%		
English Learners	**	**	**	**	**	**		
Economic Disadvantaged	158	99%	72%	20%	8%	0%		

## **English/Language Arts Spring 2016**



	Mathematics Academic Performance							
	Number of							
	Students	Participation	Has Not Met	Nearly Met	Meets			
	Tested	Rate	Standard	Standard	Standard	Exceeds		
All Students	159	100%	73%	23%	4%	1%		
Female	75	100%	79%	19%	3%	0%		
Male	84	100%	68%	26%	5%	1%		
American Indian	159	100%	73%	23%	4%	0%		
Students with Disabilities	28	100%	96%	4%	0%	0%		
English Learners	**	**	**	**	**	**		
Economic Disadvantaged	159	100%	73%	23%	4%	0%		





\*\* ≤ 10 students

Achievement profile represents grades: 3-8

South Dakota State Assessment: Smarter Balance Assessment Consortium (SBAC-OP-Combined).

Tribally Controlled School